

50W 10dB DC-4GHz AIN Flanged Attenuator

AA1000-50-1X

AA1000-50-1X Features:

- Flange Mount
- RoHS Compliant
- Customer Defined Testing Available
- · High Rated Power
- · Covered Resistive Element

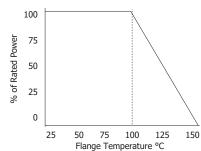
AA1000-50-1X Parameters:

Nominal Attenuation: 10dB DC - 4GHz Operating Frequency: Attenuation Tolerance: ±1dB

Return Loss (Typical)*: 17dB or Better

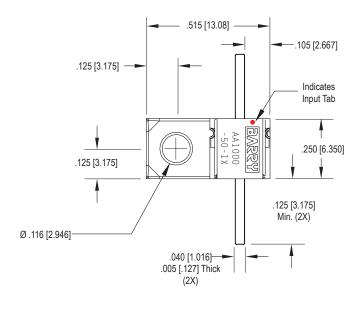
Input Power: 50W** 50Ω Impedance:

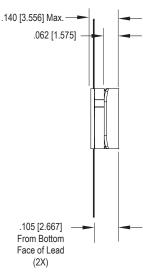
Resistor Construction: Thick Film on AIN Flange Construction: Silver Plated Copper Lead Construction: Silver Plated Copper Operating Temperature: -55 to +150°C



AA1000-50-1X Power Derating Curve

AA1000-50-1X Dimensions:







Dimensions in inches [mm] Tolerance is ± 0.010 [0.254] unless otherwise stated

Ordering Information:



Barry Industries reserves the right to change part number and/or process without notification.



ORIG.	REV.	No.	
NOV 10 2010	AUG 14 2018	В	
PAGE 1 OF 2			

 $^{^{\}star}$ In a matched, continuous 50Ω system with proper workmanship

^{**} Rating based on ≤100°C constant baseplate temperature



50W 10dB DC-4GHz AIN Flanged Attenuator AA1000-50-1X

AA1000-50-1X Reliability Data:

Parameter:	Test Condition:	Results:
Short Time Overload	Apply 1.1x Rated Power for 5 Seconds.	≤ 5.0% Resistance Shift
Rated Load Life	Apply 1/2 Power Under 40°C ±2°C 90 Minutes on/ 30 Minutes off. Repeat for 100 hours	≤ 5.0% Resistance Shift
Moisture Resistance	MIL-PRF-55342 para.4.8.9 95% RH, 25°C - 65°C	≤ 5.0% Resistance Shift
Resistance to Soldering Heat (Lead)	MIL-STD-202 Method 210 Test Condition "A"	≤ 5.0% Resistance Shift
Resistance to Soldering Heat (Assembly)	MIL-STD-202 Method 210 Test Condition "J"	≤ 5.0% Resistance Shift
Terminal Strength	MIL-STD-202 Method 211 Test Condition "A" 3lbs. Test Condition "B" 5 bends	No Significant Abnormality (Visual)
Solderability (Lead only)	MIL-STD-202 Method 208 Test C	>95% Covered
High Temperature Storage	125°C ±2°C for 500 Hours	1.) ≤ 5.0% Resistance Shift2.) No Significant Abnormality (Visual)
Thermal Shock	-5°C to +150°C 30 Minutes Dwell, 5 Cycles	1.) ≤ 5.0% Resistance Shift2.) No Significant Abnormality (Visual)

Barry Industries reserves the right to change part number and/or process without notification.



ORIG.	REV.	No.	
NOV 10 2010	AUG 14 2018	В	
PAGE 2 OF 2			