

40W 1dB DC-3GHz BeO Flanged Attenuator

A0100-40-3X

A0100-40-3X Features:

Flange Mount

RoHS Compliant

• Customer Defined Testing Available

· High Rated Power

Covered Resistive Element

Symmetrical Design¹

A0100-40-3X Parameters:

Nominal Attenuation: 1dB

Operating Frequency: DC - 3GHz

Attenuation Tolerance: ±0.5dB

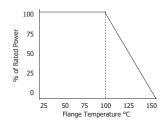
Return Loss (Typical)*: 17dB or Better

Input Power: $40W^{**}$ Impedance: 50Ω

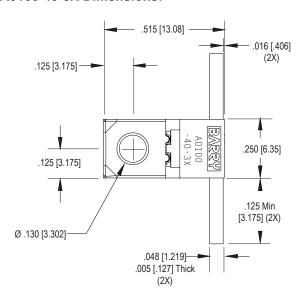
Resistor Construction: Thick Film on BeO
Flange Construction: Silver Plated Copper
Lead Construction: Silver Plated Copper
Operating Temperature: -55 to +150°C

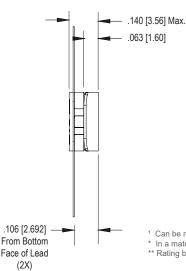


A0100-40-3X Power Derating Curve



A0100-40-3X Dimensions:







Dimensions in inches [mm]
Tolerance is ± 0.010 [0.254]
unless otherwise stated

- ¹ Can be mounted in either direction
- * In a matched, continuous 50Ω system with proper workmanship
- ** Rating based on ≤100°C constant baseplate temperature

Ordering Information:



Barry Industries reserves the right to change part number and/or process without notification.



ORIG.	REV.	No.	
OCT 31 2006	APR 30 2018	F	
PAGE 1 OF 2			





A0100-40-3X Reliability Data:

Parameter:	Test Condition:	Results:
Short Time Overload	Apply 1.1x Rated Power for 5 Seconds.	≤ 5.0% Resistance Shift
Rated Load Life	Apply 1/2 Power Under 40°C ±2°C 90 Minutes on/ 30 Minutes off. Repeat for 100 hours	≤ 5.0% Resistance Shift
Moisture Resistance	MIL-PRF-55342 para.4.8.9 95% RH, 25°C - 65°C	≤ 5.0% Resistance Shift
Resistance to Soldering Heat (Lead)	MIL-STD-202 Method 210 Test Condition "A"	≤ 5.0% Resistance Shift
Resistance to Soldering Heat (Assembly)	MIL-STD-202 Method 210 Test Condition "J"	≤ 5.0% Resistance Shift
Terminal Strength	MIL-STD-202 Method 211 Test Condition "A" 3lbs. Test Condition "B" 5 bends	No Significant Abnormality (Visual)
Solderability (Lead only)	MIL-STD-202 Method 208 Test C	>95% Covered
High Temperature Storage	125°C ±2°C for 500 Hours	1.) ≤ 5.0% Resistance Shift2.) No Significant Abnormality (Visual)
Thermal Shock	-5°C to +150°C 30 Minutes Dwell, 5 Cycles	1.) ≤ 5.0% Resistance Shift2.) No Significant Abnormality (Visual)

Barry Industries reserves the right to change part number and/or process without notification.



ORIG.	REV.	No.		
OCT 31 2006	APR 30 2018	F		
PAGE 2 OF 2				